UNITED STATES SECURITIES AND EXCHANGE COMMISSION

Washington, D.C. 20549

FORM 8-K

CURRENT REPORT Pursuant to Section 13 or 15(d)

of the Securities Exchange Act of 1934

Date of Report (Date of earliest event reported): February 2, 2023

Verrica Pharmaceuticals Inc.

(Exact Name of Registrant as Specified in its Charter)

Delaware (State or Other Jurisdiction of Incorporation) 001-38529 (Commission File Number) 46-3137900 (IRS Employer Identification No.)

44 W. Gay St., Suite 400 West Chester, PA (Address of Principal Executive Offices)

19380 (Zip Code)

Registrant's telephone number, including area code: (484) 453-3300

Check the appropriate box below if the Form 8-K filing is intended to simultaneously satisfy the filing obligation of the registrant under any of the following provisions:

□ Written communications pursuant to Rule 425 under the Securities Act (17 CFR 230.425)

□ Soliciting material pursuant to Rule 14a-12 under the Exchange Act (17 CFR 240.14a-12)

D Pre-commencement communications pursuant to Rule 14d-2(b) under the Exchange Act (17 CFR 240.14d-2(b))

D Pre-commencement communications pursuant to Rule 13e-4(c) under the Exchange Act (17 CFR 240.13e-4(c))

Securities registered pursuant to Section 12(b) of the Securities Exchange Act of 1934:

Title of each class	Trading symbol	Name of each exchange on which registered
Common Stock	VRCA	The Nasdaq Stock Market LLC

Indicate by check mark whether the registrant is an emerging growth company as defined in Rule 405 of the Securities Act of 1933 (§230.405 of this chapter) or Rule 12b-2 of the Securities Exchange Act of 1934 (§240.12b-2 of this chapter).

Emerging growth company 🗵

If an emerging growth company, indicate by check mark if the registrant has elected not to use the extended transition period for complying with any new or revised financial accounting standards provided pursuant to Section 13(a) of the Exchange Act.

Item 7.01 Regulation FD Disclosure.

On February 2, 2023, Verrica Pharmaceuticals Inc. (the "Company") will be posting an updated corporate presentation on its website. A copy of this presentation is furnished as Exhibit 99.1 to this Current Report on Form 8-K.

In accordance with General Instruction B.2. of Form 8-K, the information in this Item 7.01 and Exhibit 99.1 hereto shall not be deemed "filed" for purposes of Section 18 of the Securities Exchange Act of 1934, as amended (the "*Exchange Act*"), or otherwise subject to the liability of that section, nor shall it be deemed incorporated by reference in any of the Company's filings under the Securities Act of 1933, as amended, or the Exchange Act, whether made before or after the date hereof, regardless of any incorporation language in such a filing, except as expressly set forth by specific reference in such a filing.

Item 9.01	Financial Statements and	Exhibits.
(d) Exhibits		

Exhibit Number	Exhibit Description
99.1	Company Presentation

104 Cover Page Interactive Data File (formatted as inline XBRL).

SIGNATURES

Pursuant to the requirements of the Securities Exchange Act of 1934, the registrant has duly caused this report to be signed on its behalf by the undersigned hereunto duly authorized.

Verrica Pharmaceuticals Inc.

Date: February 2, 2023

/s/ P. Terence Kohler Jr. P. Terence Kohler Jr. Chief Financial Officer





Company Overview

February 2023

Disclaimer

Certain information contained in this presentation and statements made orally during this presentation relates to or is based on studies, publications, surveys and other data obtained from third-party sources and Verrica's own internal estimates and research. While Verrica believes these third-party sources to be reliable as of the date of this presentation, it has not independently verified, and makes no representation as to the adequacy, fairness, accuracy or completeness of, any information obtained from thirdparty sources. While Verrica believes its internal research is reliable, such research has not been verified by any independent source.

This presentation contains forward-looking statements. Forward-looking statements are neither historical facts nor assurances of future performance. Instead, they are based on our current beliefs, expectations and assumptions regarding the future of our business, future plans and strategies, our clinical results and other future conditions. All statements other than statements of historical facts contained in this presentation, including statements regarding future results of operations and financial position, business strategy, potential approval of the NDA for VP-102, the potential benefits and potential commercialization of VP-102 for the treatment of molluscum, if approved, current and prospective product candidates, planned clinical trials, including with respect to VP-315 (formally referred to as LTX-315 and VP-LTX-315), preclinical activities, degree of market acceptance of approved products, research and development costs, current and prospective collaborations, timing and likelihood of success, plans and objectives of management for future operations, future results of anticipated product candidates, and the potential payments and benefits to Verrice of the license agreement with Torii, are forward-looking statements. The words "may," "will," "should," "expect," "plan," "anticipate," "could," "intend," "target," "project," "estimate," "believe," "predict," "potential" or "continue" or the negative of these terms or other similar expressions are intended to identify forward-looking statements, although not all forward-looking



The information in this presentation, including without limitation the forward-looking statements contained herein, represent our views as of the date of this presentation. Although we believe the expectations reflected in such forward-looking statements are reasonable, we can give no assurance that such expectations will prove to be correct. Accordingly, readers are cautioned not to place undue reliance on these forward-looking statements. Except as required by applicable law, we do not plan to publicly update or revise any forward-looking statements contained herein, whether as a result of any new information, future events, changed circumstances or otherwise. No representations or warranties (expressed or implied) are made about the accuracy of any such forward-looking statements. The forward-looking statements in this presentation involve risks and uncertainties that could cause actual results to differ materially from those reflected in such statements. Risks and uncertainties that may cause actual results to differ materially include uncertainties inherent in the drug development process and the regulatory approval process, our reliance on third parties over which we may not always have full control, and other risks and uncertainties that are described in our Annual Report on Form 10-K for the year ended December 31, 2021 filed with the U.S. Securities and Exchange Commission (SEC) on March 2, 2022, our Quarterly Report on Form 10-Q for the quarter ended September 30, 2022 filed with the SEC on November 7, 2022 and our other filings made with the SEC. New risk factors and uncertainties may emerge from time to time, and it is not possible to predict all risk factors and uncertainties. There can be no assurance that the opportunity will meet your investment results may vary significantly over any given time period. The appropriateness of a particular investment or strategy will depend on an investor's individual circumstances and objectives. We recommend that investors independently evaluate specific invest

Verrica is a dermatology therapeutics company developing medications for skin diseases requiring medical intervention



Investment Highlights

Near-term catalysts:

- Potential approval/launch of VP-102 for treatment of molluscum contagiosum in H2 2023; no current approved therapies
- Expect to initiate Part 2 of PH2 study on of VP-315 for Basal Cell Carcinoma Q2 2023 (confirmation of exploratory dose) .



ERRICA

Lead product candidates with significant end markets:

- VP-102 in late-stage development to address molluscum contagiosum (MC); common and genital warts; U.S. prevalence of molluscum contagiosum ~6M1
- VP-315 potential non-surgical, oncolytic peptide-based therapy for treatment of dermatology oncologic conditions, including basal cell carcinoma, squamous cell carcinoma, non-metastatic melanoma and non-metastatic Merkel cell carcinoma; annual diagnoses of Basal Cell Carcinoma U.S. 3.6M²

Innovative Inventory Management and Commercial "Buy-and-Bill" model

- Focused on products that capture medical benefits vs. pharmacy benefits; accelerates lives under coverage limited payor discounting
- In-office provider administered; opportunity for no capital outlay for dermatology practices; shelf-stable products; efficient delivery

IP/Exclusivity - patents projected to expire between 2032 and 2037 (US) and between 2029 and 2037 (ex-US)

Proven management team - industry-leading, experienced team with extensive dermatology product launch experience

Prevalence in the US of 5.1% to 11.5% in children aged 0-16 years. (Fam Pract. 2014 Apr;31(2):130-6). US Census estimates ~69.4MM children aged 0 to 16 years in 2016. Our New Approach to a Challenging Skin Cancer Statistic. The Skin Cancer Foundation. <u>https://www.skincancer.org/blog/our-new-approach-to-a-challenging-skin-cancer-statistic/</u>

Our Product Candidate Portfolio: VP-102, VP-315, and VP-103

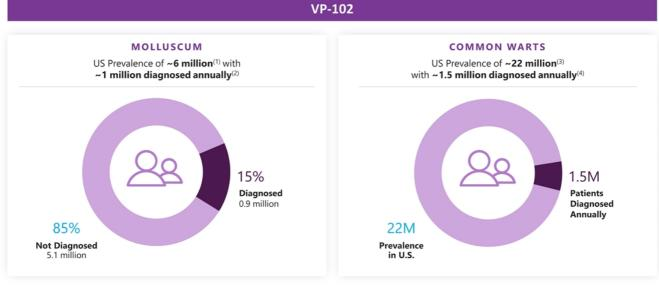
	PRE-IND	PHASE 2	PHASE 3	NDA	NEAR-TERM CATALYSTS/ EXPECTED MILESTONES
Molluscum Contagiosum					Expected PDUFA Goal Date: 2H 2023
External Genital Warts					Initiate Phase 3 in 2H 2024 [a
Common Warts			[b]		Evaluate potential second Phase 2 trial ^[c]
Basal Cell Carcinoma ^[d]					Expect to initiate Part 2 of 3 Part Phase 2 in Q2 2023
Plantar Warts					Initiate Phase 2 trial [e]

Originally designed Phase 2 progra Company evaluating potential for License excludes metastatic meland Basal Cell Carcinoma.

[d] [b] [c] [d] conducting an addi oma and metastatic ial based on FDA feedback for Phase 3 trial protocol. inoma. Phase 2 study initiated in April 2022 for the treatment of etastatic Merkel cell

[6] for initiating clinical trials for Plantar Warts to be d

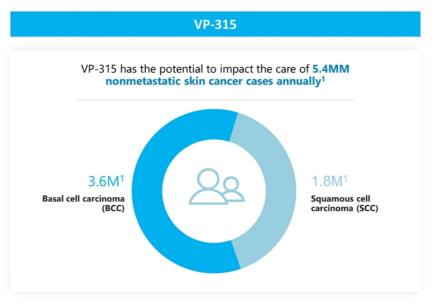
VP-102 Targeting Two of the Largest Unmet Needs in Dermatology



Prevalence in the US of 5.1% to 11.5% in children aged 0-16 years. (Fam Pract. 2014 Apr;31(2):130-6). US Census estimates ~69.4MM children aged 0 to 16 years in 2016.
 (QVIA projected dataset for 12 months ending October 2017
 IMS National Disease and Therapeutic Index (NDTI) Rolling 5 Years Ending June 2016. Nguyen et al, Laser Treatment of Nongenital Verrucae A Systemic Review. JAMA Dermatology. 2016; 152(9): 1025-1033
 IQVIA Anonymous Longitudinal Patient Level Data (APLD) for 12 months ending September 2018

Copyright © 2023 Verrica Pharmaceuticals. All rights reserved.

VP-315 In Development to Address Two Most Common Types of Skin Cancer





(1) www.skincancer.org/skin-cancer-information/skin-cancer-facts/

Copyright © 2023 Verrica Pharmaceuticals. All rights reserved.

Innovative Commercial Plan: Commitment and Focus within Medical Dermatology via "Buy-and-Bill" Distribution and Payment Model



OFFICE ADMINISTERED THERAPIES Expertise of a trained Health Care Professional

Guaranteed Patient Adherence





MEDICAL BENEFIT VS PHARMACY BENEFIT PRODUCTS

Beneficial reimbursement landscape Favorable access at launch



PARTNERSHIP WITH DERMATOLOGY

Distribution strategies create financial opportunities for physicians and hospitals

Copyright © 2023 Verrica Pharmaceuticals. All rights reserved.

Comprehensive Regulatory, IP and Manufacturing Strategy to Maintain VP-102 Exclusivity; VP-315 COM-Issued Protection

	Regulatory Exclusivity; Patent Portfolio	>	5 years of exclusivity for cantharidin as API potentially available upon approval (potential for additional 6 months for pediatric exclusivity for common warts and plantar warts indications)	Patent applications on: • Specific formulation • Applicator • Method of Use • Design		Extensive Issued and Pending Patents Covering VP-315 from 2029-2037
102	Compounding Pharmacies	>	If VP-102 is approved, traditional compo NOT be able to continue compounding compliant) regularly or in inordinate am patient specific circumstances as prescri	cantharidin (not GMP ounts, except under	315	 PCT/EP2009/006774; composition-of-matter (COM) patent Expires 2029 (EU) *** Expires 2032 (US) Expires 2029 (Japan)
VP-102	Manufacturing **	>	address stability issues with standard highly p	commercial CMOs ilities for handling iotent and highly ble liquid products	, VP	 PCT/EP2017/05229; methods-of-use patent, pending Expires 2037 (EU) Expires 2037 (US)
	True Generic Unlikely	>	Unlikely to receive approval under an Al from patent pending protection and sig between YCANTH™ (VP-102) and potent	nificant differences likely ial competitors		• Expires 2037 (Japan)
	* The FDA has the au in case of repeat offe	uthority to enses and	regulate compounders. Improper compounding can result in r ntent to fraud/mislead.	nonetary fines plus felony convictions		
VЕ	** Entered into a sup supplier agreed that in North America	ply agreer it will not	nent for naturally-sourced cantharidin; subject to specified mir supply cantharidin, any beetles or other raw material from whi	imum annual purchase orders and forecasts, ch cantharidin is derived to any other customer		

*** In force in: UK, Belgium, Denmark, Finland, France, Germany, Italy, Netherlands, Norway, Poland, Spain, Sweden, Switzerland and Turkey

Copyright © 2023 Verrica Pharmaceuticals. All rights reserved

Management Team with Extensive Product Launch and Dermatology Experience

Ted White President & Chief Executive Officer Image: Image	Ferry KohlerChief Financial OfficerOfficerOfficerOfficerOfficerOfficer	<image/> <section-header><section-header><section-header><text><text><text></text></text></text></section-header></section-header></section-header>	Joe Bonaccorso Chief Commercial Officer WOVARTIS Fierre Fabre	
Selected Launched Products	Hemangeol	Acticlate (Doxycydire Hydale USP) Tablets 75 mg 150 mg		-

Molluscum Contagiosum

THE POTENTIAL SOLUTION VP-102

VERRICA PHARMACEUTICALS

Molluscum Background

Overview

- · Caused by a pox virus
- Primarily infects children, with the highest incidence occurring in children <14 years old
- Highly contagious
- If untreated, lesions persist an average of 13 months, with some cases remaining unresolved for 2+ years
- Often leads to anxiety and social challenges for the patients and parents and negatively impacts quality of life



Etiology and Clinical Presentation

TRANSMISSION

- Skin to skin contact
- Sharing of contaminated objects (e.g., clothing, towels, swimming pool toys)

DIAGNOSIS & SYMPTOMS

- Typically 10 to 30 lesions
- 100+ lesions can be observed
- Lesions may be the only sign of infection and are often painless



 Can be diagnosed with skin biopsy to differentiate from other lesions

COMPLICATIONS

- · Skin irritation, inflammation, and re-infection
- Follicular or papillary conjunctivitis if lesions on eyelids
- Cellulitis

 $\label{eq:copyright} {\small @ 2023 Verrica Pharmaceuticals. All rights reserved.} \qquad \qquad 12$

Current Treatments for Molluscum are Not FDA-Approved and Have Many Limitations

- Broad use limited by unproven efficacy, scarring, lack of availability, safety concerns & pain
- Significantly undertreated patient population

	DESCRIPTION	LIMITATIONS
Cryotherapy	Freezing the lesions with liquid nitrogen	 Pain and scarring May be unsuitable for use in children
Curettage	Using a curette or a surgical instrument with a scoop at the tip to scrape the lesions	Pain and scarringUnsuitable for use in children
Laser Surgery	Applying a laser to target and destroy the lesions	Pain, cost and lack of availabilityUnsuitable for use in children
Topical Products	Applying various acids (e.g. salicylic acid), creams or blistering solutions to destroy the lesions	Unproven efficacy
Off-Label Drugs	Retinoids, antiviral medicines, or immune modulating therapies	Limited efficacySide-effects
Natural Remedies	Applying natural oils (e.g. tea tree oil) with antimicrobial properties	 Unproven efficacy Pain, irritation and allergic reactions



Historical Compounded Cantharidin Presents a Number of Limitations

1 Varying concentration

ERRICA

- Evaporation of volatile solvents leads to concentration increases
- Patients can receive more drug than clinically necessary resulting in excessive blistering

Inconvenient and variable administration

 Application with the wooden stick part of a cotton-tipped swab can lead to patients receiving more drug than necessary

Inability for physicians to identify where the drug has been applied

Inconsistent purity and lack of controlled product manufacturing

 Risk of impurities present such as residual solvents and pesticides

5 Limited availability

Lack of reimbursement

 Not FDA approved and therefore not eligible for drug reimbursement



- Generally not available in hospitals and academic settings, which require FDA approved product
- Only an estimated 7% of 503B compounders produce formulations containing cantharidin¹

(1) Based on 57 503B facilities and 4 compounders of cantharidin per FDA database (January – June 2019).

VP-102 (cantharidin) topical solution 0.7%

DESIGNED FOR RELIABLE, AND TARGETED ADMINISTRATION

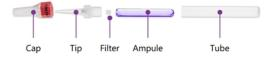
Topical solution in a single-use applicator

- Therapeutic class: Vesicant
- Active ingredient cantharidin (0.7%) in a unique topical formulation
- Single-use applicator to reduce cross-contamination and facilitate application of the topical solution
- · Small opening allows for targeting of affected skin
- Physician administered in-office procedure

GMP-controlled, shelf-stable, consistent topical formulation

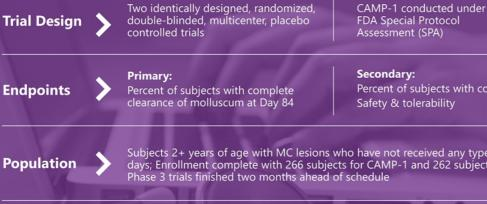
• Visualization agent to identify treated lesions





Potential first FDA Approved therapy for molluscum contagiosum

We Have Successfully Completed Two Pivotal Phase 3 Trials (CAMP-1 & CAMP-2) For Molluscum



Study drug (VP-102 or placebo) is administered topically to all treatable lesions every 21 days until

clearance or a maximum of 4 applications

Percent of subjects with complete clearance at week 3, 6, 9 Safety & tolerability

Subjects 2+ years of age with MC lesions who have not received any type of treatment within the past 14 days; Enrollment complete with 266 subjects for CAMP-1 and 262 subjects for CAMP-2; enrollment of Phase 3 trials finished two months ahead of schedule

Application

VP-102 or placebo will be left on for 24 hours before removal with soap and warm water

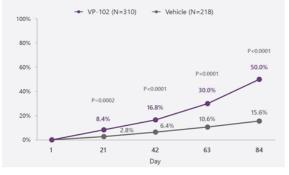
12-week

study period

Phase 3 Studies Demonstrated Favorable Tolerability and Activity in Complete Clearance

Phase 3 Studies for Molluscum Demonstrate Statistically Significant Activity on Primary Endpoint of Complete Clearance vs. Vehicle¹

Percentage of Patients With Complete Clearance of Molluscum Lesions at Day 84 (ITT Population)



N (%)	VP-102 (N=311)	Vehicle (N=216)
Application Site Vesicles	5 (1.6)	0 (0)
Application Site Pain	3 (1.0)	0 (0)
Application Site Pruritus	1 (0.3)	0 (0)
Contact Dermatitis	1 (0.3)	0 (0)
Total Discontinuation Rate	6 (1.9)	0 (0)

Phase 3 Discontinuation of Study Medication

Due to Treatment-Related Adverse Events²

VERRICA MARMACEUTICALS Asimuting Skin Science

Note: slide reflects pooled data from Phase 3 molluscum trials (CAMP-1 and CAMP-2)
 Eichenfield Amer J Clin Derm 2021

MC Commercial Opportunity

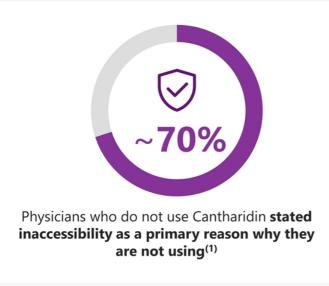
VERRICA PHARMACEUTICALS

Realizing the Molluscum Opportunity



Vervalence in the US of 5.1% to 11.5% in children aged 0-16 years. (Fam Pract. 2014 Apr;31(2):130-6). US Census estimates -69.4MM children aged 0 to 16 years in 2016. IQVIA projected dataset for 12 months ending October 2017

Dermatologists are Familiar with Cantharidin & Would Use if Available





Physicians reported they would use VP-102 if the cost of the drug was covered⁽²⁾



 Pompei DT et al. Cantharidin Therapy: Practice patterns and attitudes of health care providers. Journal of the American Academy of Dermatology. 2013; 68(6). Survey of 400 healthcare providers, 87.7% of responders were US based dermatologists.
 Company survey of 40 physicians.

Physicians are Highly Favorable to VP-102 Profile

Derms and Ped Derms ⁽¹⁾	KEY REASON	S TO USE IF APPROVED
rfa 5.6	Efficacy	Precise and pain free application
L a 5.0	FDA approval	Convenience of administration
Pediatricians ⁽¹⁾		
Л Г	Efficacy	Fits into their current office model
		t treating and having no viable options

(1) Physician Qualitative research- one-hour individual interviews [n=30 Pediatricians, 13 Dermatologist, 5 Pediatric Dermatologists]

Payer Research Suggests a Favorable Reimbursement Landscape^{1,2}

Medical Directors, Pharmacy Directors, and IDN Stakeholders Research findings

- Payers recognize the unmet need for treatment of molluscum due to the lack of FDA approved therapies
- Based on market research and live meetings, we expect VP-102 to be predominantly covered under the medical benefit. VP-102 is an in-office administered therapy
- Payers have indicated that being a medical benefit covered product, VP 102 will have minimal contracts or rebates required for coverage

The Payer Organizations and Plans represented in research **Cover over 205 Million Commercial & Medicaid Lives**



ArtSci Health Solution, Qualitative research conducted for Verrica Pharmaceuticals Inc., 2020
 Real Endpoints, Qualitative research conducted for Verrica Pharmaceuticals Inc., 2019

Medical Benefit Advantages Over Pharmacy Benefit

	Medical Benefit	Pharmacy Benefit
Reimbursement for products administered in office by HCP	More common	Less common
Reimbursed upon launch, prior to clinical review	More common	Less common
Subject to rebates and discounts in order to obtain formulary access	Less common	More common
Gross-to-Net Deductions	Typically, lower deductions than Pharmacy Benefit	Typically, higher deductions to meet rebate demands and costs of co-pay program
Review cycle timing	Shorter review cycle	Longer review cycle
Patient obligation	Typically, averages 20% co-insurance off list price, before manufacturer co-pay applied	Prescription co-pay varies by plan



Integrated Commercial Approach with Multiple Strategic Levers

COMMERCIAL STRATEGY





Physicians will have a choice of Distribution Model

	Buy-and-Bill	Specialty Pharmacy
HCP Reimbursement		
Permanent J-code	Yes (within 1-2 quarters post-launch); Reimbursed under miscellaneous J-code until permanent J-code assigned	No
Office visit fee	Yes	Yes
Lesion destruction (CPT 17110, 17111)	Yes	Yes
Margin on sale of product	Yes, typically 6%-10% of ASP (dependent on health plan)	No
Distribution	Opportunity for Forward Deployed Inventory	Specialty Pharmacy Model
	 Verrica sells product to distributor VP-102 shelf-stable; no cold storage requirements Distributor supplies product on forward deployed basis to physicians Allows physicians to pay for inventory only after the claim has been adjudicated and the patient agrees to treatment 	 RX filled by specialty pharmacy The pharmacy will also support prior-authorizations, if applicable Pharmacy adjudicates claim with patients and applies co-pay program White bag delivery to physician



Pre-Commercialization Activities Ongoing

ENGAGEMENT AT PREMIER VENUES & INDUSTRY CHANNELS



DISEASE AWARENESS

Caregiver Molluscum education through digital and social tools

HCP Molluscum education through congresses, speaker programs, and professional journal space

OTHER

Trade distribution channel development

Customer segment insights

Brand strategy, customer segmentation, and targeting

Commercial systems infrastructure

U.S. Regulatory Status of VP-102

Verrica announced the successful tech transfer of bulk solution manufacturing from Sterling Pharmaceuticals (Dupo, IL) to Piramal Pharma Solutions¹ (Sellersville, PA) in January 2023, including the completion of registration batch material and the manufacture of three process validation batches of bulk solution meeting all pre-determined specifications.

Based on the successful tech transfer from Sterling to Piramal, Verrica resubmitted its NDA for VP-102 for the treatment of molluscum contagiosum to the FDA on January 23, 2023.

The FDA performed a 9-day general cGMP inspection at Piramal in late December 2022/early January 2023, which is expected to result in VAI status. Similarly, the FDA performed a 3-day general medical device GMP inspection at Tjoapack's Clinton TN site in mid January 2023, which is expected to result in NAI status.

The FDA previously indicated that the NDA review was complete other than addressing the sole deficiency at Sterling, and that label comments were ready to be communicated. Verrica is working proactively and collaboratively with the FDA to maintain open and clear lines of communication during the current NDA review cycle.

PHARMACEUTICALS

Basel Cell Carcinoma

THE POTENTIAL SOLUTION VP-315

VERRICA PHARMACEUTICALS


VP-315 Overview Induces Immunogenic Cell Death and a Tumor-specific Immune Response^{1,2}

OVERVIEW

- First-in-class oncolytic peptide injected directly into a tumor to induce immunogenic cell death
- Host Defense Peptide designed to be administered locally to tumors easily accessible for injection in the clinic
- · May offer a non-surgical option for patients suffering from skin cancer
- Worldwide license from Lytix Biopharma in August 2020 for dermatology oncologic conditions including, basal cell carcinoma, squamous cell carcinoma, non-metastatic melanoma and non-metastatic Merkel cell carcinoma
- Verrica intends to focus initially on basal cell and squamous cell carcinoma as lead indications
- FDA acceptance of IND in November 2021; First Patient Dosed in Phase 2 clinical trial for BCC in April 2022



Camilio Oncoimmunology 2014.
 Eike LM, Yang N, Rekdal Ø, Sveinbjørnsson B. The oncolytic peptide VP-315 induces cell death and DAMP release by mitochondria distortion in human melanoma cells. Oncotarget. 2015;6(33):34910-34923.
 Lesions within 1 cm of the eyelids or lips, or on the hands, feet, ears, nose, and genitalia excluded
 All malignant and pre-malignant dermatological indications, except metastatic melanoma and metastatic Merkel cell carcinoma



Host-defense peptides are a first-line of defense with a Dual Mechanism of Action¹

VP-315 can have both a direct killing activity and immunomodulatory properties

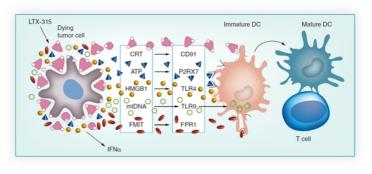
1. Kills the Tumor Cells

VP-315 enters the cells by disturbing cell membranes and targets mitochondria, and other organelles causing cell death and release of a patient's tumor specific antigens^{2,3}

2. Triggers Immune Responses Targeting **Tumor Cells**

This allows the immune system to recognize, infiltrate, and attack cancer cells via dendritic cells and cytotoxic T cells

The activated immune system starts searching for cancer cells with these tumor antigens and may be able to combat tumors located in other parts of the body





(2) The control of the cont

er JS, Hoskin DW. Cationic antimicrobial peptides as novel cytotoxic agents for cance nt. *Expert Opin Investig Drugs*. 2006;**15**(8):933-946

Phase 2 Open-Label Proof of Concept Study of VP-315 in Basal Call Carcinoma (BCC)¹

3 Part Study to evaluate Safety and Efficacy

Part 1: DOSE EXPLORATION (Active)

- Designed to explore the initial VP-315 safety profile when administered in escalating doses to individual subjects
- Intended to quickly assess the maximal tolerated dose (MTD) and determine the ability of VP-315 to induce necrosis of each treated lesion while seeking to establish an AE profile for BCC.

Part 2: PRELIMINARY CONFIRMATION OF THE EXPLORATORY DOSE FROM PART 1

- Designed to confirm the exploratory dose from Part 1 and identify the recommended dose for Part 3
- · Cohorts will be expanded, and dosing evaluated based upon safety and efficacy results

Part 3: EVALUATION OF THE CONFIRMED DOSES SELECTED FROM PART 2

- Designed to evaluate the efficacy of 2 selected doses of VP-315 and to determine the optimal therapeutic dose
- · Patient Reported Outcomes and Physician Global Assessment will also be included assessments

(1) Currently in Part 1, design of subsequent parts of trial may change depending on results of Part 1 ERRICA

VP-315 Part 1 Update

Part 1 of VP-315 Phase 2 trial enrolled 10 patients and demonstrated a favorable safety and tolerability profile with no reported serious adverse events.

Patients receiving the higher range of dosing experienced a consistent response of clinical tumor necrosis.

Part 2 of the Phase 2 trial is expected to begin in the second quarter of 2023 and will further explore dosing regimens to allow the Company to identify the recommended dose for Part 3 of the study, which is expected to start in the second half of 2023.

PHARMACEUTICALS

 $\label{eq:copyright} {\tt Copyright} \otimes {\tt 2023} \mbox{ Verrica Pharmaceuticals. All rights reserved.} \qquad \qquad {\tt 32}$

BCC Market Opportunity

V

BCC creates significant burden for the patient and healthcare system

- In the US, skin cancer accounts for \$8.1 billion in total healthcare costs, nonmelanoma skin cancer represents 59% of the overall category³
- Majority of patients, 90%, are age 50+, of those 61% are 65+
- Approximately 42% are female, 58% are male

Treatment modalities for BCC

- 98% of BCC patients are treated with surgery (annually)¹
- Surgical and destructive therapies may leave a lasting impact on the patient's appearance and quality of life²
- Other modalities that may be considered are topicals and oral therapies
- The average BCC patient has 5.6 BCC related treatments over a two-year period¹



 (1) IQVIA PharMetrics+. Custom research for Verrica Pharmaceuticals. Patient counts are projected estimates of the US commercially insured patient population, 2018 and 2019.
 (2) IQVIA PharMetrics+. Custom research for Verrica Pharmaceuticals. Patient counts are projected estimates of the US commercially insured patient population, 2018 and 2019.
 (3) IQVIA PharMetrics+. Custom research for Verrica Pharmaceuticals. Patient counts are projected estimates of the US commercially insured patient population, 2018 and 2019.
 (4) IQVIA PharMetrics+. Custom research for Verrica Pharmaceuticals. Patient counts are projected estimates of the US commercially insured patient population, 2018 and 2019.
 (5) IQVIA PharMetrics+. Custom research for Verrica Pharmaceuticals. Patient Counts are projected estimates of the US commercially insured patient population, 2018 and 2019.
 (6) IQVIA PharMetrics+. Custom research for Verrica Pharmaceuticals. Patient Counts are projected estimates of the US commercially insured patient population, 2018 and 2019.
 (7) INVERSING Countral of Dermatological Treatment, 31:5, 491-493, DOI: 10.1080/09546634.2019.1674772
 (7) https://www.skincancer.org/skin-cancer-information/skin-cancer-facts/ Copyright © 2023 Verrica Pharmaceuticals. All rights reserved. 33

VP-315 could play a significant role as part of an alternative therapeutic regimen to surgery



Key Commercialization Opportunities



Potential alternative to current surgical procedures like destruction, excision, or MOHS surgery



Reduced out-patient and recovery costs, potentially leading to an improved total cost for many patients

 \checkmark

Potential for decreased risk of scaring, **improved post-treatment recovery outlook**

Opportunity for primary derms to keep BCC patients in their practice versus having to refer them to derms who specialize in surgery/MOHS procedures for BCC

VP-102 in External Genital Warts

VERRICA PHARMACEUTICALS

Condyloma Acuminatum (Genital Warts)

Overview

- Caused by human papilloma virus (HPV)
- Lesions on the surface of the skin in the genital and perianal regions
- Highly contagious and recurrences are common
- Treatment options have limitations
- Approximately 500,000 to 1 million cases of EGW are newly diagnosed per year in the United States¹



Etiology and Clinical Presentation

TRANSMISSION

- · Skin to skin contact
- · Spread through sexual contact

DIAGNOSIS & SYMPTOMS

- Can be flat, dome-shaped, keratotic, pedunculated and cauliflower-shaped
- Lesions may occur singularly, in clusters, or as plaques
- Lesions can be itchy, and can cause pain and discomfort

COMPLICATIONS

- · Irritation, pain, and redness of surrounding skin
- Dyspigmentation of affected areas
- · Scarring may occur
- · Bacterial superinfection of lesions

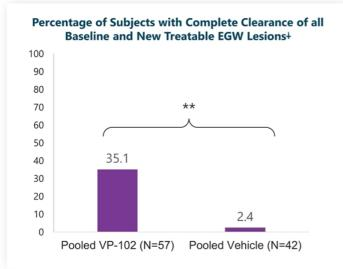
Copyright © 2023 Verrica Pharmaceuticals. All rights reserved. 36

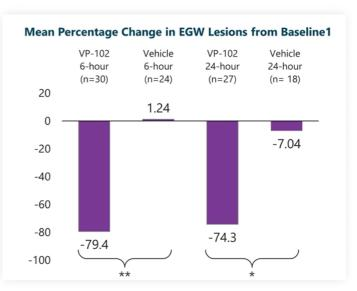
(1) Yanofsky, Valerie & Patel, Rita & Goldenberg, Gary. (2012). Genital war review. The Journal of clinical and aesthetic dermatology. 5, 25-36.

Phase 2 Study (CARE-1) in External Genital Warts (EGW)

Study Desigr	` >	Multi-center, double-blind, vehicle-controlled	Dose regimen, efficacy, safety & tolerability	Study comprised of two parts (A and Primary objective of Part A is to iden best dosing regimens for evaluation	tify the two
Endpoints	>	Primary: Percent of subjects with complete clearance of all treatable warts at Day 84	Percent o	y: ⁱ subjects achieving complete clearance o warts at days 21, 42, and 63	of all
Patients	>		18+ years of age with 2-30 external genital and/or perianal warts for ≥ 4 weeks at bas 18+ years of age with 2-30 external genital and/or perianal warts for ≥ 4 weeks at bas		

Efficacy Results (CARE-1, ITT Population)







Pooled data from Part A and B *P<0.001 **P≤0.0001

(1) Guenthner 2020 Winter Clinical Dermatology Symposium

Safety Results: Treatment Emergent Adverse Events (CARE-1, Safety Population)^{1,*,+}

TEAEs, N (%)	VP-102 6-hour (N=29)	Vehicle 6-hour (N=22)	VP-102 24-hour (N=28)	Vehicle 24-hour (N=20)
Subjects reporting at least one TEAE	29 (100.0)	15 (68.2)	28 (100.0)	9 (45.0)
Application site vesicles	25 (86.2)	0 (0.0)	26 (92.9)	1 (5.0)
Application site pain	20 (69.0)	3 (13.6)	19 (67.9)	4 (20.0)
Application site erythema	14 (48.3)	3 (13.6)	19 (67.9)	1 (5.0)
Application site pruritus	14 (48.3)	5 (22.7)	10 (35.7)	1 (5.0)
Application site scab	13 (44.8)	1 (4.5)	14 (50.0)	0 (0.0)
Application site discoloration	7 (24.1)	4 (18.2)	6 (21.4)	0 (0.0)
Application site dryness	7 (24.1)	2 (9.1)	6 (21.4)	1 (5.0)
Application site erosion	6 (20.7)	0 (0.0)	7 (25.0)	0 (0.0)
Application site edema	3 (10.3)	1 (4.5)	7 (25.0)	1 (5.0)
Application site exfoliation	3 (10.3)	2 (9.1)	5 (17.9)	0 (0.0)



TEAEs = Treatment Emergent Adverse Events

*Pooled data from Part A and B. No subjects discontinued the study due to AEs. *No serious adverse events as deemed related to study drug by investigator.

 'No serious adverse events as deemed related to study drug by invest (1) Guenthner 2020 Winter Clinical Dermatology Symposium

VP-102 in Common Warts

PHARMACEUTICALS

Verruca Vulgaris (Common Warts)

Overview

- Persistent infection, highly refractory

- U.S prevalence of 22 million¹, with 1.5 million²



Etiology and Clinical Presentation

TRANSMISSION

- · Skin to skin contact
- · Touching of contaminated objects

DIAGNOSIS & SYMPTOMS

- Dome shaped flesh-colored lesions commonly on the hands, fingers, knees or elbows
- · Lesions may occur in groups or in a linear pattern
- Lesions can cause considerable pain and discomfort, may spread with skin trauma, and can be itchy

COMPLICATIONS

- · Scarring may occur
- Dyspigmentation of affected areas
- · Bacterial superinfection of lesions
- · Irritation, pain, and redness of surrounding skin

Copyright © 2023 Verrica Pharmaceuticals. All rights reserved.

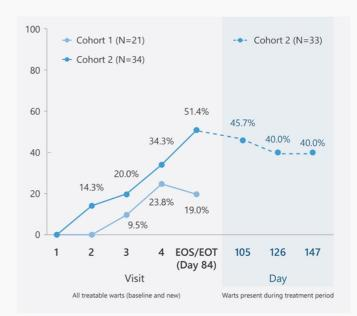


We Have Successfully Completed a Phase 2 Study (COVE-1) in Common Warts

Study Desigı	• >	Efficacy, safety & tolerability	Open label study with two cohorts	Cohort 1: one center Cohort 2: four centers	
Endpoints	>	Primary Percent of subjects with complete clu treatable warts (baseline and new) a		Secondary Percent of subjects achieving complete clear at Visits 2, 3, and 4 Change from baseline in number (%) of treat	
Patients	>	Cohort 1: 21 subjects 2+ years any type of treatment within th Cohort 2: 35 subjects 12+ years any type of treatment within th	e past 14 days s of age with commo		
Application	>	Study drug (VP-102) is administ to each treatable wart to a max applications Cohort 1 is treated until clear, C receives one additional treatme first visit clearance was observe maximum of 4 total application	imum of 4 ohort 2 nt at the d up to a	Frequency of administration is at least 14 days (Cohort 1) or 21 days (Cohort 2) Paring was allowed in Cohort 2	VP-102 will be left on for 24 hours before removal with soap and warm water 42

VP-102 Demonstrated Clinically Meaningful Activity on Primary Endpoint of Complete Clearance in COVE-1 Study¹

(1) Guenthner 2019 Fall Clinical Dermatology Symposium





Adverse Events in COVE-1 Study (Incidence≥5%)¹,*

	Cohort 1 N=21 (To Day 84)	Cohort 2 N=34 (To Day 147)
Incidence: N (%)		
Application Site Vesicles	20 (95.2)	27 (79.4)
Application Site Pain	15 (71.4)	26 (76.5)
Application Site Erythema	13 (61.9)	19 (55.9)
Application Site Pruritus	9 (42.9)	16 (47.1)
Application Site Scab	8 (38.1)	20 (58.8)
Application Site Dryness	6 (28.6)	13 (38.2)
Application Site Edema	4 (19.0)	6 (17.6)
Application Site Discoloration	1 (4.8)	8 (23.5)
Application Site Exfoliation	0	4 (11.8)
Application Site Erosion	0	3 (8.8)
Papilloma Viral Infection**	0	3 (8.8)

* Local skin reactions were expected due to the pharmacodynamic action of cantharidin. ** Warts reported with verbatim term of 'ring wart' and coded to MeDRA.



(1) Guenthner 2019 Fall Clinical Dermatology Symposiu

Corporate Summary and Highlights

Near-term catalysts	 Potential approval/launch of VP-102 for treatment of molluscum contagiosum in H2 2023; no current approved therapies Expect to initiate Part 2 of PH2 study on of VP-315 for Basal Cell Carcinoma in Q2 2023 (confirmation of exploratory dose)
Lead product candidates with significant end markets	 VP-102 – U.S. Prevalence of Molluscum Contagiosum ~6M¹ VP-315 – U.S. annual diagnoses of basal cell carcinoma ~3.6M²
Innovative forward-deployed "Buy-and-Bill" distribution and commercial model	 Focused on products that capture medical benefits vs. pharmacy benefits; accelerates lives under coverage limited payor discounting In-office administration; opportunity for no capital outlay for dermatology practices; shelf-stable products; efficient delivery
IP/Exclusivity	 Patents projected to expire between 2032 and 2037 (US) and between 2029 and 2037 (ex-US)
Proven Management Team	 Industry-leading, experienced team with extensive dermatology produce launch experience
aged 0 to 16 years in 201	Challenging Skin Cancer Statistic. The Skin Cancer Foundation. <u>https://www.skincancer.org/blog/our-new-approach-</u>



Our New Approach to a Challenging Skin Cancer Statistic. The Skin Cancer Foundation. <u>https://www.skincancer.org/blog/our-new-approach-to-a-a-challenging-skin-cancer-statistic/</u> Disclaimer: Any opinions, estimates or forecasts regarding Verrica's performance made by the above-referenced analysts are theirs alone and do not represent opinions, forecasts or predictions of Verrica's performance made by the above-referenced analysts are theirs alone and do not represent opinions, forecasts or predictions of Verrica's performance made by the above-referenced analysts are theirs alone and do not represent opinions, forecasts or predictions of Verrica's performance made by the above-referenced analysts are theirs alone and do not represent opinions, forecasts or forecasts shall be implied. As of September 30, 2022

- Cash, cash equivalents and marketable securities of \$39.5M
- Debt: None
- Outstanding Shares: 41.1M
- Outstanding option shares and RSUs: 4.25M

Analyst Coverage⁽⁴⁾

Ken Cacciatore, Cowen

Greg Renza, RBC Capital Markets

Oren Livnat, H.C. Wainwright

Serge Belanger, Needham

Kemp Dolliver, Brookline Capital Markets

Copyright © 2023 Verrica Pharmaceuticals. All rights reserved.

Appendix

VERRICA PHARMACEUTICALS

Molluscum Clinical Evidence

Cantharidin Elicits a Dual Response in the Skin



Superficial blistering of lesional skin

Cantharidin is a vesicant, causing the pharmacodynamic response of blistering in the skin. Once applied, cantharidin activates neutral serine proteases that cause degeneration of the desmosomal plaque and intraepidermal blistering.⁽¹⁾



Desmosome Cleavage and Blister Formation

Elicits Inflammation & Immune Response

Cantharidin stimulates leukocyte infiltration (e.g., neutrophils, macrophages, B and T cells and eosinophils) and the release of chemokines and cytokines including TNF-a, IL-8 and CXCL-5.⁽²⁾





J Invest Dermatol. 1962 Jul;39:39-45.
 J Immunol Methods. 2001 Nov 1;257(1-2):213-20.2

Significant Clinical Progress of YCANTH[™] (VP-102) for the Treatment of Molluscum

TRIAL AND STATUS	FORMULATION / APPLICATION METHOD	TRIAL DESIGN	TRIAL OBJECTIVES
Pivotal Trial CAMP-1 Complete	VP-102	 N=266 Conducted under SPA Randomized, double blind, multi- center, placebo controlled 	 To evaluate the efficacy of dermal application of VP-102 relative to placebo for complete clearance at day 84 To assess the safety and tolerability of VP-102
Pivotal Trial CAMP-2 Complete	VP-102	 N=262 Randomized, double blind, multi- center, placebo controlled 	 To evaluate the efficacy of dermal application of VP-102 relative to placebo for complete clearance at day 84 To assess the safety and tolerability of VP-102
Innovate Trial Complete	VP-102	 Open-label, single-center N=33	 To determine possible systemic exposure from a single 24-hour application of VP-102 To confirm safety and efficacy with applicator
Pilot Trial Complete	Our proprietary formula of cantharidin used in VP-102, applied with the wooden stick part of a cotton-tipped swab	 Open-label, single-center N=30 	To evaluate safety and efficacy and determine optimal treatment duration

VERRICA PHARMACEUTICALS

Demographics in Phase 3 Trials¹

	VP-102 (n=310)	Vehicle (n=218)
Age (years) Mean (SD) Median Range	7.5 ± 6.7 6.0 2-60	6.8 ± 5.8 6.0 2-54
Age Group - no.(%) ≥ 2 to 5 yr ≥ 6 to 11 yr ≥ 12-18 yr ≥ 19 yr	137 (44.2) 140 (45.2) 22 (7.1) 11 (3.5)	106 (48.6) 89 (40.8) 18 (8.3) 5 (2.3)
Gender – no. (%) Female Male	154 (49.7) 156 (50.3)	107 (49.1) 111 (50.9)
Race or Ethnic Group – no. (%) White Black or African American Asian American Indian/Alaskan Native Other	277 (89.4) 13 (4.2) 6 (1.9) 0 14 (4.5)	202 (92.7) 8 (3.7) 1 (0.5) 1 (0.5) 6 (2.8)



Note: Slide reflects pooled data from Phase 3 molluscum trials (CAMP-1 and CAMP-2) (1) Eichenfield *Amer J Clin Derm* 2021

Safety Results Summary for Molluscum Phase 3 Trials¹

Incidence of Treatment Emergent Adverse Events (TEAEs) ≥5%

	VP-102 (N=311)	Vehicle (N=216)
At Least One Incidence: N (%)		
Application Site Vesicles	298 (95.8)	63 (29.2)
Application Site Pain	193 (62.1)	36 (16.7)
Application Site Pruritus	169 (54.3)	75 (34.7)
Application Site Scab	147 (47.3)	47 (21.8)
Application Site Erythema	139 (44.7)	58 (26.9)
Application Site Discoloration	100 (32.2)	27 (12.5)
Application Site Dryness	63 (20.3)	31 (14.4)
Application Site Edema	29 (9.3)	10 (4.6)
Application Site Erosion	22 (7.1)	2 (0.9)

Treatment Emergent Adverse Events (TEAEs) ≥5% by Severity

		VP-102 (N=311)			Vehicle (N=216)	
At Least One Incidence: N (%)	Mild	Moderate	Severe	Mild	Moderate	Severe
Application Site Vesicles	187 (60.1)	100 (32.2)	11 (3.5)	59 (27.3)	4 (1.9)	0
Application Site Pruritus	145 (46.6)	23 (7.4)	1 (0.3)	62 (28.7)	13 (6.0)	0
Application Site Pain	127 (40.8)	59 (19.0)	7 (2.3)	34 (15.7)	2 (0.9)	0
Application Site Scab	120 (38.6)	27 (8.7)	0	44 (20.4)	3 (1.4)	0
Application Site Discoloration	87 (28.0)	12 (3.9)	1 (0.3)	25 (11.6)	2 (0.9)	0
Application Site Erythema	73 (23.5)	65 (20.9)	1 (0.3)	43 (19.9)	15 (6.9)	0
Application Site Dryness	58 (18.6)	5 (1.6)	0	30 (13.9)	1 (0.5)	0
Application Site Edema	21 (6.8)	8 (2.6)	0	7 (3.2)	3 (1.4)	0
Application Site Erosion	20 (6.4)	2 (0.6)	0	2 (0.9)	0	0



Note: Slide reflects pooled data from Phase 3 molluscum trials (CAMP-1 and CAMP-2) (1) Eichenfield JAMA Derm 2020

Overview of VP-102/103 Intellectual Property Portfolio

KEY	CLAIMS AND PATENT APPLICATIONS	VALUE TO VERRICA
1	Our specific formulation, YCANTH [™] (VP-102), key safety additions and novel cantharidin formulations (PCT/US2014/052184) (PCT/US2018/036353)	May prevent generics from copying our ether-free formulation or from making similar formulations
	Single use applicator containing cantharidin formulations (PCT/US2014/052184) (PCT/US2018/037808)	May prevent generics from utilizing a single-use applicator for cantharidin that contains both a glass ampule to maintain product stability and a filter placed prior to dispensing tip, which helps increase administration accuracy and prevents direct contact with skin
	Specific design of our commercial applicator	May prevent generics from utilizing a similar applicator
	(PCT/US2018/037808) (US 29/607744)	Design patent application allowed in the US
3	Methods of use for cantharidin in the treatment of molluscum (PCT/US2018/037808 and PCT/US2018/036353) (PCT/US2014/052184)	May prevent generics from a similar treatment regimen and label
4	Methods for purifying cantharidin and analyzing cantharidin or cantharidin solutions (PCT/US2016/14139)	May force generics to find alternative methodologies to produce GMP cantharidin or determine if their API or drug product is GMP compliant
5	Methods for complete cantharidin synthesis (PCT/US2015/066487) (PCT/US2018/054373)	Synthetic version would reduce risks of outside contaminants and environmental factors affecting the naturally-sourced API. May prevent generics competing with a synthetic version of cantharidin



Any patents issued from our applications are projected to expire between 2034 and 2039, excluding any patent term adjustment and patent term extensions